





AUO 3000/4000 Series Semi-Automatic PCB Separator

May 19, 2019

Equipment appearance





www.auiutek.cuii.tW



Feature Introduction



3 Safety Device

Use block-out infra-red sensors to reduce the risk of personnel inadvertently intruding on the processing area.

4 Spindle Motor

High-speed spindle motor to reduce mechanical stress during cutting

5 Axial Motor
Uses a high
precision/
response AC
servo motor and
modular actuator.

6 Controller
PC-based 4-axis
motion controller.

Graphical UserInterface

The user interface is based on the Windows GUI operating system and is easy to use. A CCD camera is also used to display a 10X image of the PCB to improve training precision.

2 Work Exchanger

This work exchanger provides an alternative in-and-out working space to limit the idle time, which in turn reaches the utmost output value.



Specification



MODEL NO.	AUO 3000 / 3000C	AUO 4000 / 4000C	
WORKING AREA	X:330 mm Y:350 mm	X:450 mm Y:520 mm	
Working Table	2		
PCB Thickness	0.8 ~ 3.0 mm		
PCB Component Height (Max.)	Upward: 15 mm / Downward: 45 mm		
Motion Control	4 Axes AC Servo Motors		
Moving Speed	Standard: X, Y=1,000 mm/s; Z=750 mm/s Max.: X, Y=1,200 mm/s; Z=750 mm/s		
Cutting Speed	0~100 mm/s		
Cutting Accuracy	±80 μm		
Positioning Repeatability	±10 μm		
Cutting Modes	Linear, Circular, U-Curve, Arc, L-Curve		
Standard Bits	Ø 1.0 mm, Ø 1.2 mm, Ø 1.6 mm, Ø 2.0 mm		
Operating System	Windows 7		
Pneumatic Pressure	0.5/0.6 Mpa (5/6 Bar)		



Specification



MODEL NO.	AUO 3000 / 3000C	AUO 4000 / 4000C	
WORKING AREA	X:330 mm Y:350 mm	X:450 mm Y:520 mm	
Working Height	890 ~ 940 mm		
Dimensions (W*D*H)	1565*1110*1462 mm + Signal Light 561 mm	1789*1400*1435 mm + Signal Light 561 mm	
Net Weight (Approx.)	460 KGS	620 KGS	
Vacuum Cleaner	3HP or 5HP		
Standard Spindle	Standard: 4026, 265W, (Max.) 58,000 rpm, Torque: 4.5 Ncm Option 1: 4025DC-T, 470W, (Max.) 30,000 rpm, Torque: 15 Ncm Option 2: AP 008-ESD, 500W, (Max.) 80,000 rpm, Torque: 8.4 Ncm		
Standard Monitor	19" LCD Monitor		
Power Supply	3 Phase AC220 V±5% 50 Hz/60 Hz, 4.0 kw		



Product Advantages



Efficient

- A. High horsepower industrial dust collectors
- B. Small dust-collecting duct design for upward or downward dust extraction systems.
- C. Duct is close to the milling area, removing dust at once while depaneling.

Accurate

- A. KURODA high precision ball screw
- B. Panasonic servo motor
- C. Sycotec spindle
- D. Advantech IPC
- E. Aurotek motion control card

F. Aurotek vision system

We guarantee: Cpk>=1.33

Positioning Repeatability±10µm

Cutting Accuracy ±80 µm

Speedy

- A. High-speed axis modules reaches up to (max.) 1200 mm/s
- B. Maximum cutting speed up to 100mm/s
- C. Dual table processing, maximizes production throughput while minimizes idle time.
- D. Customized fixture and tools, production changeover can be done in just a few minutes.

Yield Increasing

Easy to use is a must.

We design machines for:

A. Manageability

B. Usability

C. Safety

D. Traceability



Advantageous Genes



Aurotek













Aurotek













Product Overview



Strong machine structure & precise motion

High accurate single-axis motion module designed by Aurotek.

X, YL, YR, Z axes equip with independent Panasonic servo motors •








Product Overview





CCD camera with LED light

CCD camera (1A) and LED Light (1B) Supports coordinate setting. It checks fiducial marks and simulate cutting routes before actual cutting.

Ionizer

Ionizer focuses on cutting point during cutting process. It reduces electrostatic discharge effectively.

Bit break check sensor

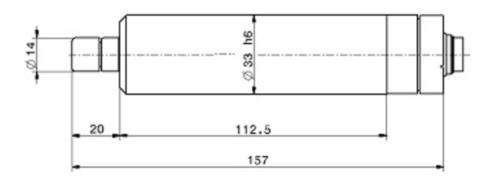
A standard item in AUI series. Sensor detects bit breakage after every cutting movement.

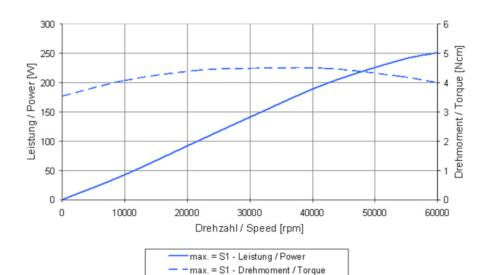


Spindle & Motor



SycoTec 4026 Spindle







Motor system: 3 phase asynchronous motor

Speed range: 5,000~60,000 rpm

Voltage: 30V Current: max. 8A Torque: 4.5 Ncm

Frequency: 83~1,000 Hz

Power: 265W Weight: 700g

Bearing system: 2x Hybrid, 1 x Steel, lifetime lubricant

Protection category: IP 20

Working position:

Load direction: axial $\frac{\forall}{}$ radial Run-out (taper): \leq 1.5 μm

Cooling system: Self-ventilation fan

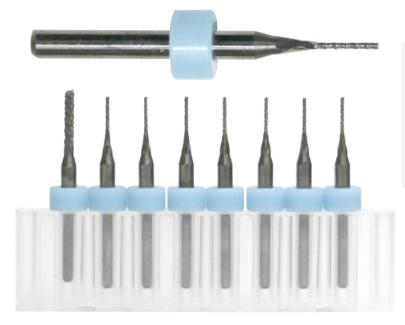
Cooling via clamping bracket

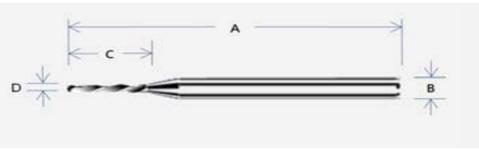
Housing material: Stainless steel



Router bits







Bit diameter Ø 1 ~ Ø2 mm

Left-hand bit;

LEFT HAND CUTTER



RIGHT HAND CUTTER



Downward cutting; Carbide end mills

Overall Length (A): 38.2 ± 0.30 mm


Shank Diameter(B): 3.175 mm Cutting Length(C): 6 ±0.50 mm

Cutting Diameter(D): 1.00 1.20 1.50 1.60 2.00 mm



Dedicated jigs






Universal Jig

Suitable for various PCB sizes and shapes.







Option: Specific Jig (Customized Jig)

Greatly improve the cutting stability and provide a precise cutting environment.



Vacuum Cleaner





YSF Series Dust Collector

YSF vacuum cleaner is designed for PCB Separator Series to collect the dust & scrap generated by router cutting. High horse power motor & high efficiency fan ensure the suction with excellent efficiency.

MODEL NO.	YSF-V553	YSF-V605	
Dimensions (WxDxH)	665x635x1610mm	780x665x1900mm	
Weight	195 KGS	230 KGS	
Dower Cupply	3 phase 50 Hz / 60 Hz 220 V		
Power Supply	2.2 kw	3.7 kw	
Motor Power	3 HP	5HP	
Inlet Wind Speed	26 m/sec 28 m/sec		
Inlet Wind Capacity	28 m³/min	40 m³/min	
Inlet Wind Pressure	300 mm-Ag	300 mm-Ag	
Inlet Diameter	150 mm	150 mm	
Outlet Diameter	203 mm	203 mm	





1. Dual Working Table

This provides an alternatively in-and-out working space to limit idle time, which in turn reaches the utmost output value.



2. Area Sensor

Aurotek always pays our best attention to prevent any accident during operation. By using the FIR (Far Infrared) sensor curtain, equip with the emergency stop button to prevent the foreign matter to enter the working area in order to avoid damage to products and for protecting the operator as well.

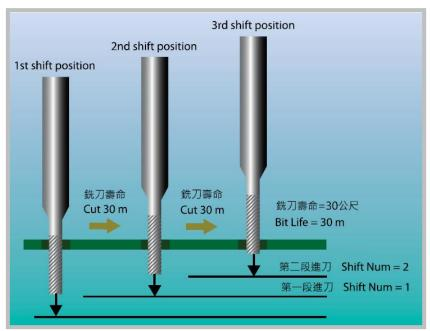





3. Maximum 9 Routing Bit Sectioning

The user can set the milling length of each cutting segment according to the PCB thickness, when the cumulative milling distance has been ran out, the Z axis will automatically drop to next cutting segment. •

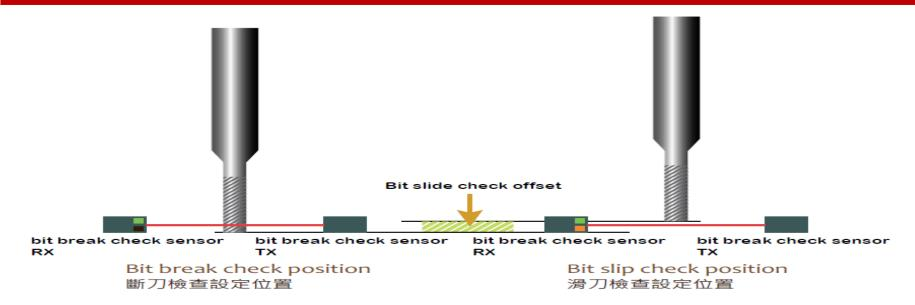
Note: The viable number of section depends on PCB thickness and bit length.











4. Bit break detection Sensor

During every routing task, the system detects any variable change of bit, and notices the user with alarm system.

5. Bit Slip Detection Sensor

All of Aurotek machine equip with bit slip check in order to make sure the router bit is firmly held in place.



Superb Product Features CONFIDENTIA

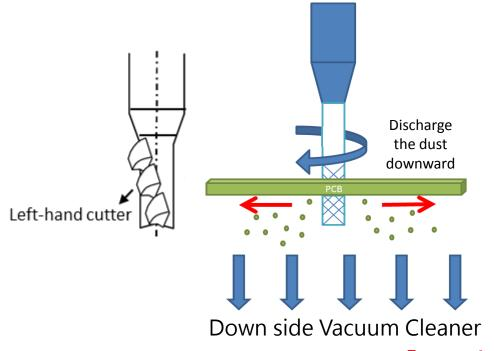




6. Small Dust Orifice

The vacuum suction is just under bit cutting position, which focuses on the actual cutting area. Together with the use of ionizer that remove ESD during bit cutting, these enhance dust collection efficiency significantly.











7. Graphical User Interface

The user interface is Windows system, the CCD camera image helps the operator to edit the cutting program easier, accurate positioning and shortens the program editing time.

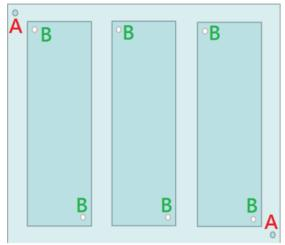


8. CCD image cutting path simulation

The CCD image can be used to confirm and simulate the cutting path, when doing cutting program editing, CCD image help to reduce error.







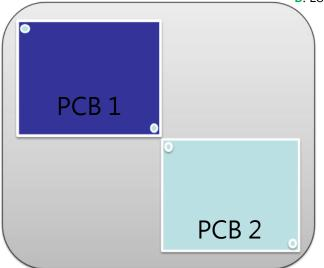
9. Multiple Fiducial Mark Alignment

Fiducial marks are automatically checked before every cutting process. Should misalignment happen caused by any reason, cutting process will be stopped immediately with a machine alarm

PCB panel

A: Main Fiducial Mark

B: Local Fiducial Mark



10. Cutting Path Translation

By aligning the fiducial marks, our program enables cutting path translation to other identical PCBs. Saves time when setting up cutting path.







11. Production Information

Showing product name, produced quantity, cycle time, and etc.



12. Bit & Spindle Lifespan Management

When cumulated cut distance reaches preset bit life, the program will give alert for bit change notification.

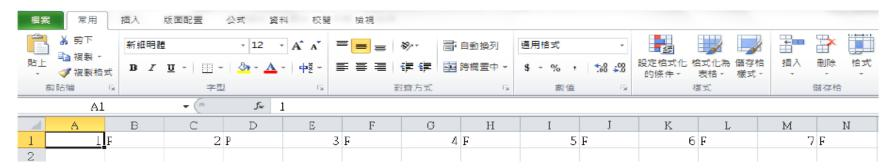


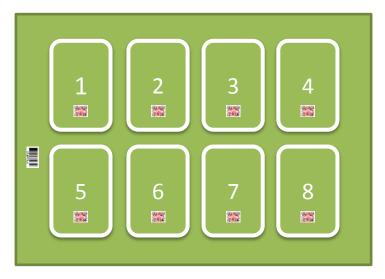
Superb Product Features CONFIDENTIAL



13. Cutting section grouping (Group)

Each cutting segment can be grouped (as in the below, 1~8 blocks) and cut the selected blocks according to CSV file.





Remark: Will launch in Q3 2019.

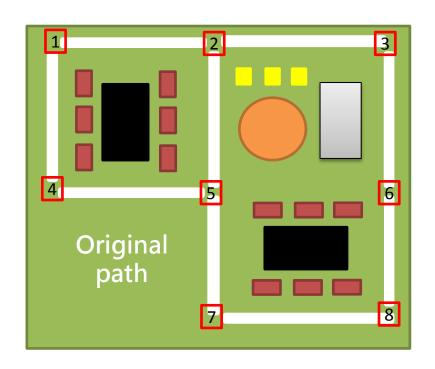


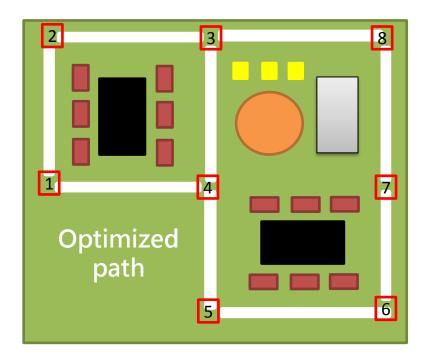
Superb Product Features CONFIDENTIAL



14. Cutting patch Optimization

Rearrange the cutting path to minimize the moving distance and effectively shorten the cycle time.











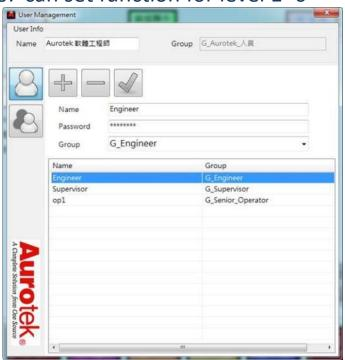
15. User Access Management

A. Create users:

It's able to create user name & password, total 7 access levels.

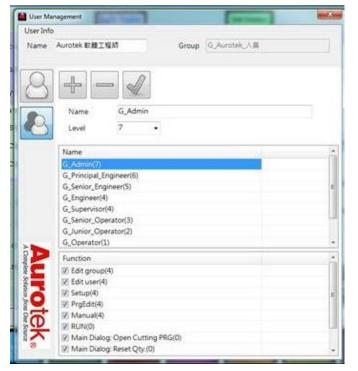
the function can be set under the condition

- leve7 can set function for level 1~6



B. Access level:

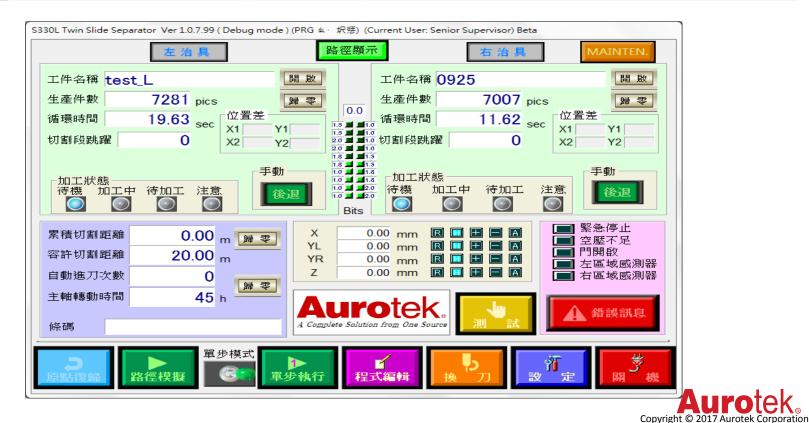
Total 7 access levels.







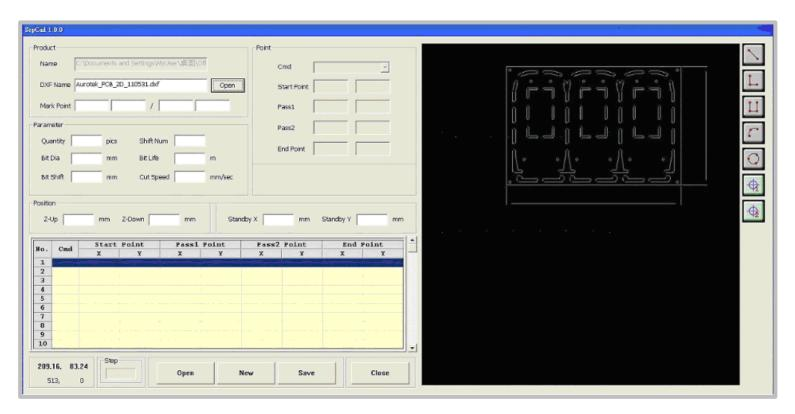
Access level	User name	password	Access level description
Level 8	Aurotek	> <	Only available to Aurotek engineers
Level 7	Aurotek Customer Service	> <	The maximum permissions to edit all features
Level 5	Senior Supervisor	senaoqpz	Customer's highest permission, all functions and system setting are available.
Level 4	Supervisor	362951847	All functions are available EXCEPT system setting screen.
Level 1	op1	0000	Only allows to implement CCD RUN & Cutting task.





16. Off-line Editing Program

In response to Industry 4.0 era, users only need to upload AUTO CAD DXF to OFF-LINE EDITING PROGRAM, and use mouse to simply create cutting program. Then use USB storage device to save the edited program and upload to machine USB port. It is simple and efficient.

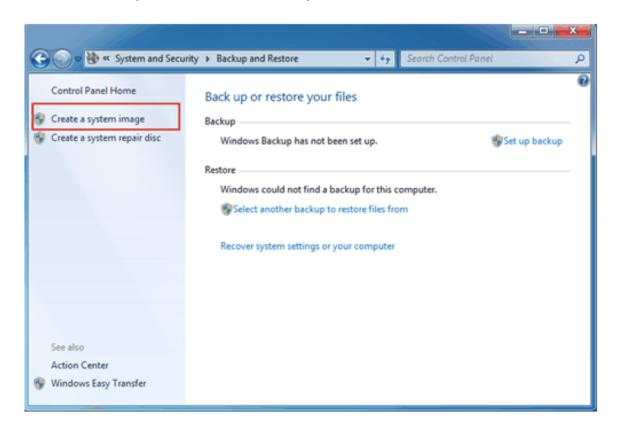






17. System Backup Software

When the IPC is abnormal, the operating system and application can be reinstate to the backup system as factory mode.








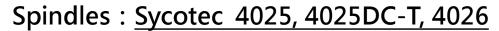
A. Dual Spindle System

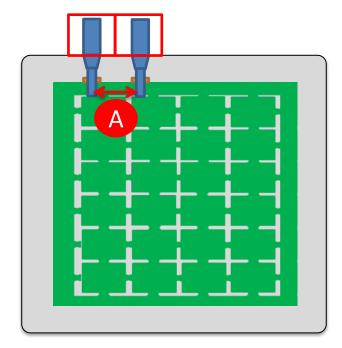
Aurotek knows that production efficiency matters. With dual spindle system, it cuts off work cycle time while double up the overall output.

Area A spacing limit:

- 1. Min. distance is 43mm, Max. distance is 113mm.
- 2. PCB Board: X-axis is a even number cutting segment.











B. Aluminum Board Cutting

For cutting aluminum PCB panels, Aurotek suggests using higher power, lower rpm, and higher torque spindles.

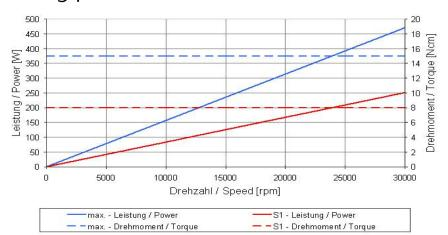


Spindle for Aluminum Board Cut System: **SycoTec 4025DC-T** 470W Max. 30,000rpm (Torque Max.15Ncm)



Routing Bit & Cast Alloys:

The Aluminum Association (AA) has adopted a nomenclature standard to wrought alloys. Please inform Aurotek aluminum alloy codes of MCPCB panel in order to get best cutting performance.






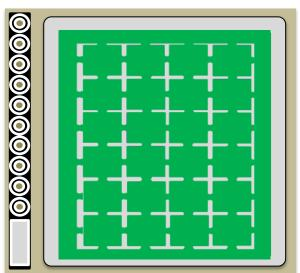




C. Automatic Bit Changer System

Automatic Bit Change System equips with SycoTec AP 008 ESD pneumatic spindle, when the router bit almost reaches its life time, the system will drop the bit which is implementing cutting task and automatically replace a new bit and continue the cutting process, this function reduces labor cost in the production line.

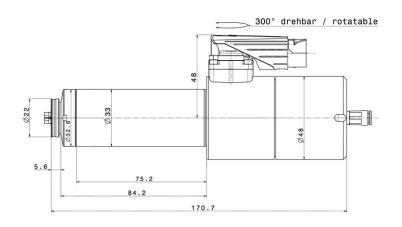


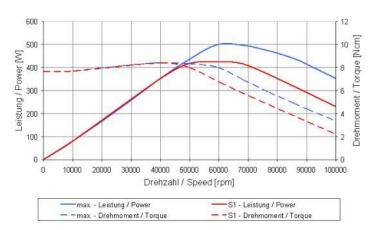






SycoTec AP 008 ESD Spindle









Motor system: 3 phase asynchronous motor

Speed range: 6,000~80,000 rpm

Voltage: 60V Current: max. 8A Torque: max. 8.4 Ncm Frequency: 100~1333 Hz

Power: 500W Weight: 1kg

Bearing system: 3x Hybrid, lifetime lubricant

Protection category: IP 55/57

Working position :

Load direction: axial \(\frac{1}{2}\) radial Run-out (taper) : $\leq 1 \mu m$

Cooling system: Cooling via clamping bracket

Housing material: Stainless steel





D. Manual Sliding door

Avoids foreign matter entering the working area, prevents to cause damage on the products, it also reduces the noise during work and protects operators as well.







E. Linking Barcode Module & CIM / MES Function

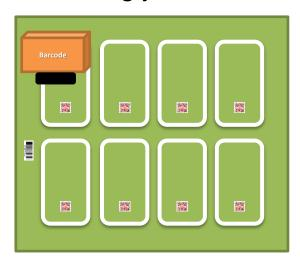
We provide software customized service to meet various production information needs in the market, instantly obtains the actual production status through the central monitoring system in order to provide the most appropriate schedule and production configuration accordingly.



Automatic: Cognex DM150Q



Manual: **DENSO AT21Q-HM**











Production data can be automatically recorded and stored in the IPC.

Information such as Date, Time, Product Serial Number, Product Name, Production Quantity, Production Cycle time & Operator ID will be kept for future tracking by equip with Barcode reader & Software customization.



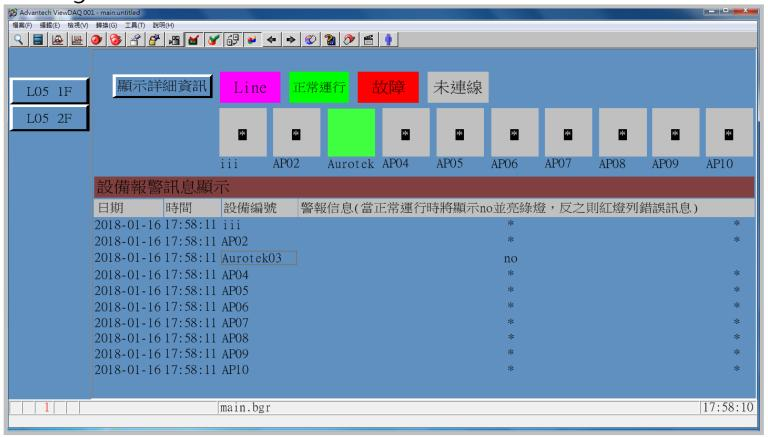






F. Central-Monitoring System

To integrate the production information and build up a central controlling system which can do resource sharing, mutual transmission and mutual monitoring.







- G. Bit Diameter Detection
- H. UPS System for IPC
- I. Spindle Rpm Digital Adjustment

We are experienced on customization to met the needs from customers around the world, our strong industry experience / system integration capabilities / presales service and after service are absolutely in line with customer's expectations. We hope to cooperate with you and provide your standard / customized solution.

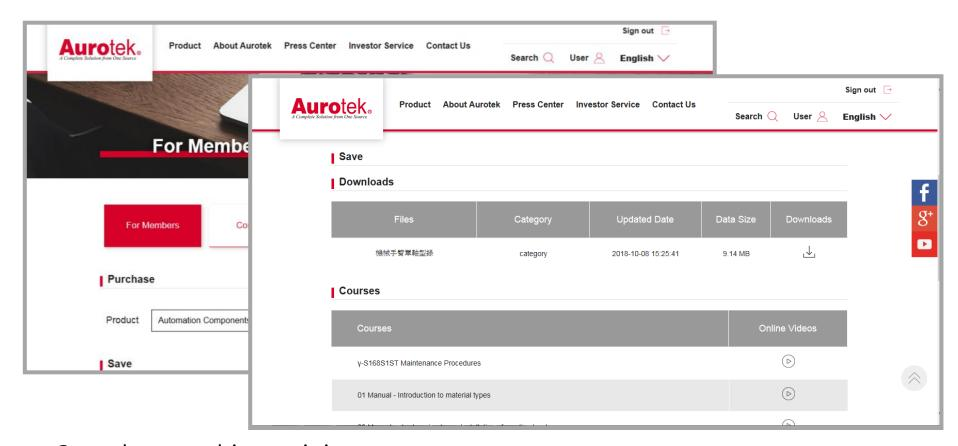






Global Service Support Platform CONFIDENTIAL





- Complete machine training program
- ► Global In-time technical support
- ▶ 24 hours professional post-sales service



Global Customers



























































































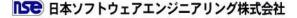



































I-TRONIK S.R.L. - Macchine e prodotti per l'industria elettronica Via dell'Artigianato, 20 - 35010 - Peraga di Vigonza (PD) Tel. +39.049.895.2300 - Fax +39.049.893.4822 - P.IVA 01443020282 commerciale@itronik.it _ www.itronik.it

THANK YOU!



